


Kwik*POP Trade Using the KPMRange Indicator








• The KPMRange Trade Can be Utilized on any Symbol/Time Frame.

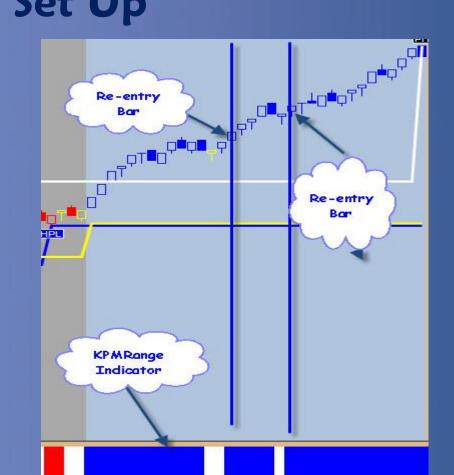
· A 4 Range Bar Chart of the CL is Illustrated







Typical Mrange Re-entry Long Set Up



Kwik*POP



Conditions for a Mrange Long Set Up

- You are flat and the market continues in a strong up trend
- KPMRange goes from blue to white
- KPMrange turns to blue. The bar that changed KPMRange to blue is the re-entry bar
- Suggested re-entries per trend is 2
- If KPMRange prints red before printing the second blue, there is no re-entry












Conditions for a Mrange Short Set Up

- You are flat and the market continues in a strong down trend
- KPMRange goes from red to white
- •KPMrange turns to red. The bar that changed KPMRange to red is the re-entry bar
- Suggested re-entries per trend is 2
- •If KPMRange prints blue before printing the second red, there is no re-entry





General Notes

KPMRange can be used on any symbol and time frame

Must only be used in strong trends.

Stop can be set 2 ticks above or below trigger bar

If KPMRange prints red before printing the second blue, there is no re-entry

